Cape Flattery Silica

Noosa Mining Conference

20 to 22 July 2022



Metallica Minerals Limited (ASX: MLM) A new economy minerals company Metallica Minerals is an Australian development company focused on delivering high purity silica sand to a diversified global customer-base.



Disclaimer



This presentation has been prepared by Metallica Minerals Limited (ASX:MLM) (Company/Metallica) This document contains background information about Metallica current at the date of this presentation. The presentation is in summary form and does not purport to be all-inclusive or complete. Recipients should conduct their own investigations into the completeness of the information, statements and opinions contained in this presentation and perform their own analysis in order to satisfy themselves as to the accuracy of this information.

This presentation is for information purposes only. Neither this presentation nor the information contained in it constitutes an offer, invitation, solicitation or recommendation in relation to the purchase or sales of shares or other securities in any jurisdiction. This presentation is not a prospectus, product disclosure statement or other offering document under Australian law (and will not be lodged with the Australian Securities and Investments Commission (ASIC)) or any other law. This presentation and the announcement to which it is attached does not and will not form any part of any contract or commitment for the acquisition of Metallica securities.

This presentation does not constitute investment or financial product advice (nor tax, accounting or legal advice) and has been prepared without taking into account the recipient's investment objectives, financial circumstances or particular needs and the opinions and recommendations in this presentation are not intended to represent recommendations of particular investments to particular persons. Recipients should seek professional advice when deciding if an investment is appropriate. All securities involve risks which include (among others) the risk of adverse or unanticipated market, financial or political developments. The information contained in this presentation and related market announcements should not be considered to be comprehensive or to comprise all the information which a shareholder or potential investor in Metallica may require in order to determine whether to deal in Metallica securities or otherwise participate in any offer to

acquire or sell securities, nor does it contain all the information which would be required in a prospectus, product disclosure statement or other offer document prepared in accordance with the Corporations Act 2001 (Cth).

To the fullest extent permitted by law, Metallica, its officers, employees, agents and advisors do not make any representation or warranty, express or implied, as to the currency, accuracy, reliability or completeness of any information, statements, opinions, estimates, forecasts or other representations contained in this presentation. No responsibility for any errors or omissions from this presentation arising out of negligence or otherwise are accepted. To the maximum extent permitted by law, Metallica and its directors, officers and employees exclude and disclaim all liability, including without limitation for negligence or for any expenses, losses, damages or costs incurred by you as a result of your participation in any offer or dealing in Metallica securities or the information in this presentation and market announcements to which it is related being inaccurate or incomplete in any way for any reason, whether by negligence or otherwise.

This presentation may include forward-looking statements. Forward-looking statements are only predictions and are subject to risks, uncertainties and assumptions which are outside the control of Metallica. Actual values, results or events may be materially different to those expressed or implied in this presentation. Given these uncertainties, recipients are cautioned not to place reliance on forward-looking statements. Any forward-looking statements in this presentation speak only at the date of issue of this presentation. Subject to any continuing obligations under applicable law, Metallica does not undertake any obligation to update or revise any information or any of the forward-looking statements in this presentation or any changes in events, conditions, or circumstances on which any such forward-looking statement is based.

Listing Rule & Competent Person Statements





ASX Announcements cited

The following ASX Announcements are cited in this presentation

1.See ASX Release 7 April 2022 "Significant Increase in Measured & Indicated Resources at Cape Flattery Silica Project"

2.See ASX Release 15 June 2021 "Mining Lease Application lodged for Cape Flattery Silica"

3.See ASX Release 21 March 2022 "Cape Flattery Silica Pre Feasibility Study"

4. See ASX Results 28 April 2022 "Positive Metallurgical test work results achieved at CFS""

5. See ASX Release 10 November 2021 "Cape Flattery Silica Sand Project Production Target"

The statements in this presentation concerning Mineral Resource Estimates at the CFS Project are derived from ASX announcements 1, 3 and 5 above.

Listing Rule 5.23

The Company confirms that it is not aware of any new information or data that materially affects the information included in these original market announcements and, in the case of estimates of mineral resources or ore reserves and production forecasts and forecast financial information, that all material assumptions and technical parameters underpinning the estimates in the relevant market announcements continue to apply and have not materially changed. The company confirms that the form and context in which the Competent Person's findings are presented have not been materially modified from the original market announcement.

Statements concerning production targets and related financial information are derived from ASX announcements 3 and 5 above.

Listing Rule 5.19.2

The Company confirms that all material assumptions underpinning the production target and corresponding financial information continue to apply and have not materially changed.

Competent Person Statement

The information in this presentation relating to mineral resource estimates or ore reserves is based on information compiled and reviewed by Mr Carl Morandy, who is a Member of the Australian Institute of Mining & Metallurgy. Carl is a fulltime employee of Ausrocks Pty Ltd and has sufficient experience that is relevant to the styles of mineralisation under consideration and to the activity which he is undertaking to qualify as a Competent Person as defined in the 2012 Edition of the "Australasian Code for Reporting of Exploration Results, Mineral Resources and Ore Reserves". Carl consents to the inclusion in the presentation of the matters based on his information in the form and context in which it appears.

| Ore Reserve Category | Tonnage | SIO₂ | FE ₂ O ₃ | TIO₂ | AL ₂ O ₃ | LOI | Waste | Silica Sand |
|----------------------|---------|-------|--------------------------------|------|--------------------------------|------|-------|-------------|
| | Mt | % | % | % | % | % | Mt | Mm³ |
| Probable Reserve | 46 | 99.18 | 0.12 | 0.14 | O.11 | 0.19 | 2.6 | 28.76 |

> High purity silica sand resource of 52.2Mt @ 99.18% SiO₂

- > 144 Drill holes completed
- > In-situ SiO₂ averages 99.2% at an 98.5% cut-off grade

| Classification | Silica Sand (Mt) | SiO2 % | Fe ₂ O ₃ % | Al ₂ O ₃ % | TiO ₂ % | LOI % | Silica Sand (Mm ^s) | Density (t/m³) |
|--------------------|---------------------|-----------|-------------------------------------|-------------------------------------|-----------------------|----------|--------------------------------------|-------------------|
| Measured Resource | 16.7 | 99.26 | 0.10 | 0.08 | 0.13 | 0.17 | 10.4 | 1.6 |
| Indicated Resource | 35.2 | 99.14 | 0.13 | 0.13 | 0.14 | 0.19 | 22.0 | 1.6 |
| Inferred Resource | 0.3 | 99.06 | 0.14 | 0.16 | 0.12 | 0.23 | 0.20 | 1.6 |
| Total | 52.2 | 99.18 | 0.12 | 0.11 | 0.14 | 0.18 | 32.60 | 1.6 |

See ASX Release 7 April 2022 "Significant Increase in Measured & Indicated Resources at Cape Flattery Silica Project"

Company Highlights





1. See ASX Release 7 April 2022 "Significant Increase in Measured & Indicated Resources at Cape Flattery Silica Project", 2. See ASX Release 15 June 2021 "Mining Lease Lodged for Cape Flattery Silica" 3. See ASX Release 21 March 2022 "Cape Flattery Silica PFS – confirms excellent economics, 4. See ASX Results 28 April 2022 "Positive Metallurgical test work results achieved at CFS"

Corporate snapshot



Share Price 2.9C (as at 15 July 2022)

Ordinary Shares 665.9m

Options 179.6m \$0.06

Market Cap



Ni

Top 20 shareholders hold **55%**

of Register

Management

Theo Psaros, Executive Chairman

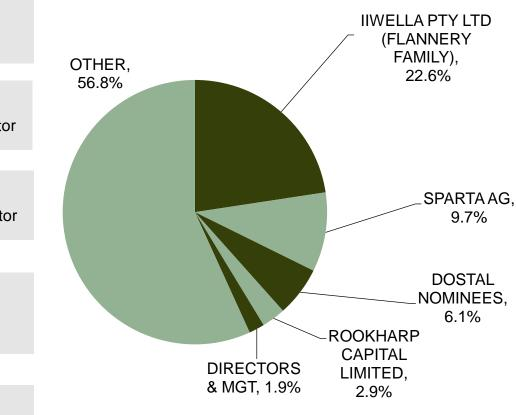
Metallica Board &

Brad Sampson, Non-Executive Director

Mark Bojanjac, Non-Executive Director

Scott Waddell, CFO and Company Secretary

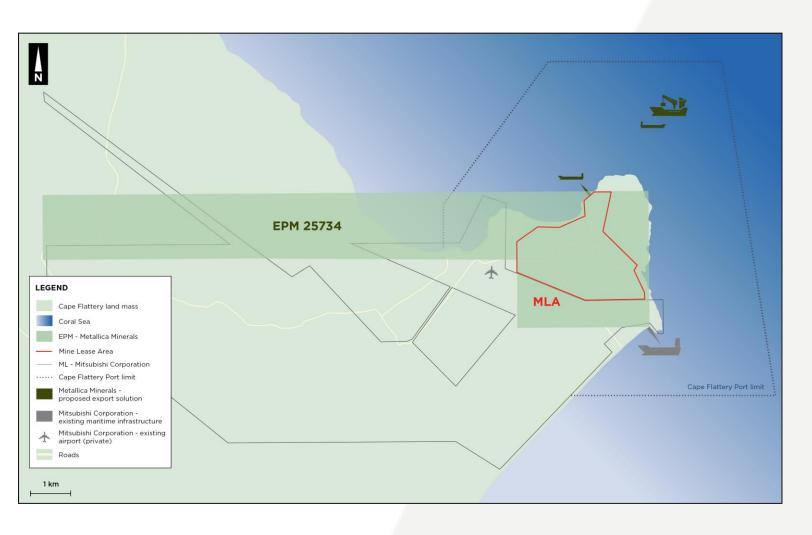
Nicholas Villa, General Manager, Cape Flattery Silica



Cape Flattery Silica Location



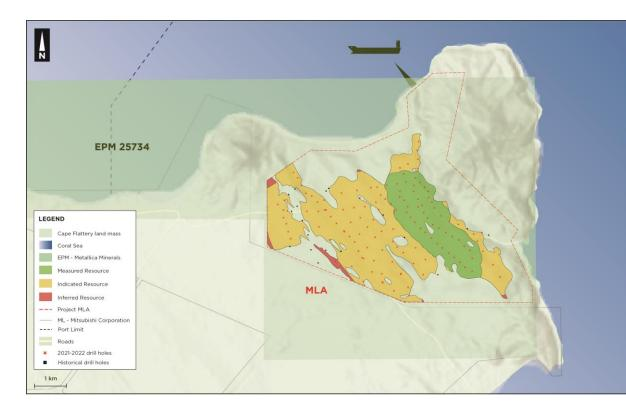




JORC Resource,



| Ore Reserve Category | Tonnage Mt | SiO ₂ % | Fe ₂ O ₃ % | TiO ₂ % | Al ₂ O ₃ | LOI% | Waste Mt | Silica Sand Mm ³ |
|-------------------------|------------|--------------------|----------------------------------|--------------------|--------------------------------|------|----------|-----------------------------|
| Probable Reserve | 46 | 99.18 | 0.12 | 0.14 | 0.11 | 0.19 | 2.6 | 28.76 |



CFS Project – Distribution of the various Resource categories

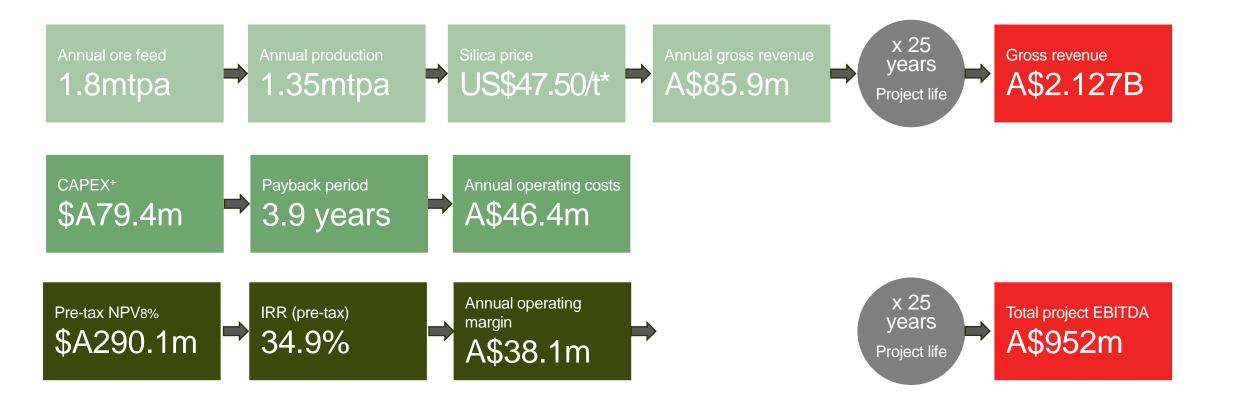
- > High purity silica sand resource of 52.2Mt @ 99.18% SiO₂
- > 144 Drill holes completed
- > In-situ SiO₂ averages 99.2% at an 98.5% cut-off grade

| Resource Category | Measured | Indicated | Inferred | Total |
|------------------------------------|----------|-----------|----------|-------|
| Silica Sand (Mt) | 16.7 | 35.2 | 0.3 | 52.2 |
| SiO ₂ (%) | 99.29 | 99.15 | 99.26 | 99.18 |
| Fe ₂ O ₃ (%) | 0.10 | 0.13 | 0.14 | 0.12 |
| TiO ₂ (%) | 0.13 | 0.14 | 0.12 | 0.14 |
| LOI (%) | 0.17 | 0.19 | 0.23 | 0.18 |
| Al ₂ O ₃ (%) | 0.08 | 0.13 | 0.16 | 0.11 |
| Density (t/m ³) | 1.6 | 1.6 | 1.6 | 1.6 |
| Silica Sand (Mm ³) | 10.40 | 22.00 | 0.2 | 32.60 |

See ASX Release 7 April 2022 "Significant Increase in Measured & Indicated Resources at Cape Flattery Silica Project"

Pre-Feasibility Study outcomes₃





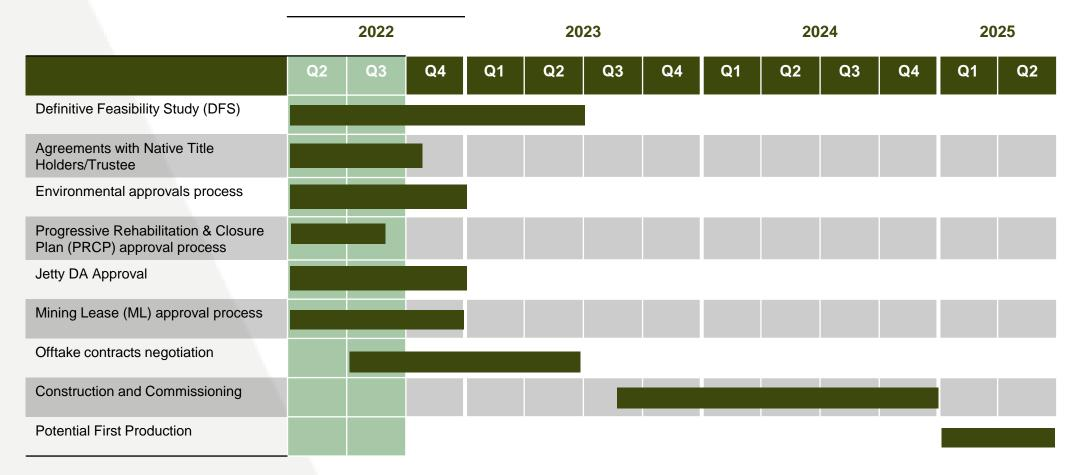
* The price assumption is for a 'low iron' silica sand product suitable for solar PV cover glass manufacturing (FOB-Cape Flattery Port

+ Capital development costs include a 15% contingency (\$9.6m

3. See ASX Release 21 March 2022 "Cape Flattery Silica PFS - confirms excellent economics"

Conceptual Development Timeframe*







- *Timing expectations are based on current best estimates and are subject to change depending upon exploration and metallurgical success, government and third party approvals, market conditions and funding availability.
- > Based on granting of Environmental Authority (EA), with no Environmental Impact Statement (EIS) required.

Planned project operations

Key site infrastructure includes:

- > Product stockpile
- > Processing plant and pad
- > Conveyor
- > Jetty infrastructure facility
- > Purpose-built accommodation facility.









TTERY

The silica sand story

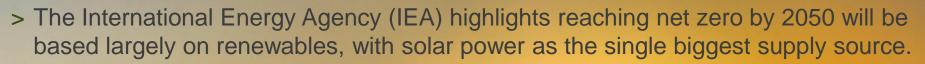
- > Silica sand is the key ingredient in glassmaking
- > High-quality silica sand, like Cape Flattery's silica, is an essential raw material for the production of hi-tech glass (solar cells, technology).
- > Increasing demand for high-grade silica sand underpinned by:
 - » population growth and adoption of "screen" devices
 - » accelerating electrification
 - » carbon neutrality objectives and Government policy
 - » transition from fossil fuels to greener technologies, particularly solar energy
- > Readily accessible high quality Silica Sand is a finite resource that is in limited supply





Pathway to net zero





- > IEA report states the pathway to net zero requires annual additions of solar PV to reach 630 gigawatts and wind power to reach 390 gigawatts by 2030.*
- > Together this is four-times the record level achieved in 2020.
- > For solar PV, this means installing the world's current largest solar park roughly every day.

*IEA, 2021: https://iea.blob.core.windows.net/assets/4719e321-6d3d-41a2-bd6b-461ad2t850a8/NetZeroby2050-ARcadmapfortheGlobalEnergySector.pdf

CFS Project Benefits: a significant contributor to achieving Net Zero

- > CFS's 1.35 Mtpa production of high quality Silica sand could produce over 133 million 375W solar panels on the basis of 74% of the panel comprised of SiO₂
- > That's equivalent to 3.35 billion panels over a 25 year mine life at full production
- > With an assumed output of 4.0 kWh/day, those panels have the potential to generate over 41,312 MWh of renewable energy over their operating life (25 years)



Enough Silica to produce over **3.35 billion** solar panels With the potential to generate over **41,312 MWh** of renewable energy

* Detailed analysis of energy production and emissing Energy using information derived from third part is,

ons abatement opportunity carried out by Arche , heuristics and assumptions.



Our Environmental, Social & Governance (ESG) approach

- > Adopting a low-impact approach to silica sand mining to minimise environmental impact.
- > Environmental management at the Cape Flattery Silica project will be comprehensive.
- > Key objectives include:
 - » minimising the operation's footprint
 - » protecting biodiversity
 - » responsible water use
 - » rehabilitating disturbed areas after disturbance.
- > No chemicals will be used in production.
- > Minimal dust will be produced during mining activities.
- > Adopting progressive rehabilitation.
- > Appropriate buffers, tree protection zones and offsets will be established.
- > Additional seeding with preferred species will be undertaken.



L-R Nathaniel Walker, Naamon Walker, Niall Corbus, Vernon Yoren, Shailand Deeral-Rosendale and Trenton McLean

What is going to drive value for MLM?

- > CFS silica sand product is expected to be highly sought after
- > Silica is a 'critical' mineral and the Asian high quality silica sand market is expected to grow significantly
- > The project has low capex, very positive NPV and the payback period is short
- > Recognition that our project has a transport solution that is located within the Port of Cape Flattery
- > The proximity of the project to its proposed 100% owned transport solution will minimise opex
- > Recent corporate activity in the Cape Flattery region highlights the growing interest in new projects that will deliver high quality silica sand to the booming Asian markets
- > Subject to the level of environmental approvals required, the project is forecast to be exporting in H2 2025



"I'd put my money on the sun and solar energy. What a source of power! I hope we don't have to wait until oil and coal run out before we tackle that." — Thomas Edison, 1931.



